

## **Technical Data Sheet** Side View Red SMD LEDs

### 57-21/R6C-AP1Q2B/BF

#### **Features**

- Fluorescence Type
- High Luminous Intensity
- High Efficiency
- Pb-free.
- The product itself will remain with RoHS compliant version



#### **Descriptions**

The 57-21 series is available in soft orange, green, blue and yellow. Due to the package design, the LED has wide viewing angle and optimized light coupling by inter reflector. This feature makes ideal for light pipe application. The low current requirement makes this device ideal for portable equipment or any other application where power is at a premium.

#### **Applications**

- OA Equipment
- Backlighting of Full Color LCD
- Replacement of Conventional Light **Bulbs and Fluorescent Lamps**

#### **Device Selection Guide**

(	Lens Color	
Material	Emitted Color	Lens Color
AlGaInP	Brilliant Red	Water Clear

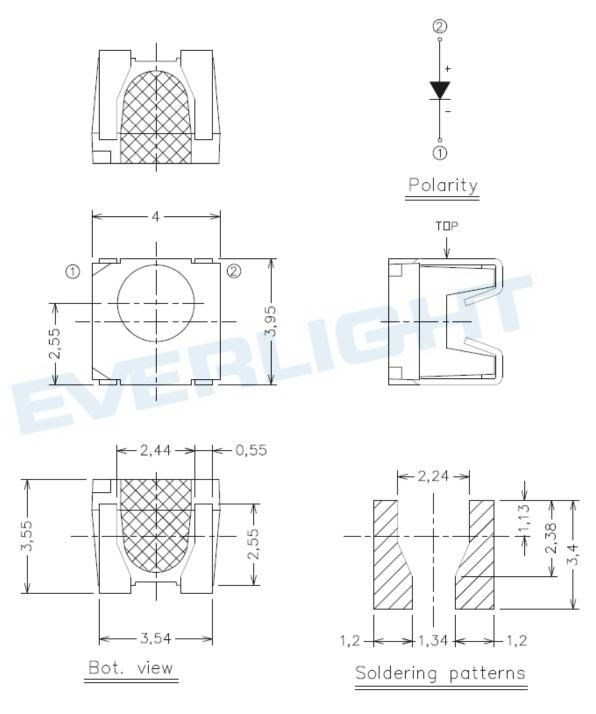
Everlight Electronics Co., Ltd. http://www.everlight.com Rev. 5 Page:1 of 11



# **Technical Data Sheet Side View Red SMD LEDs**

### **57-21/R6C-AP1Q2B/BF**

### **Package Dimensions**



**Note:** The tolerances unless mentioned is  $\pm 0.1$ mm, Unit = mm

Everlight Electronics Co., Ltd.

http://www.everlight.com

Rev. 5

Page:2 of 11

Device No.: DSE-0000692

Prepared date:21-Feb.-2017

Prepared by: Ryan Chen

Ver.:5 Release Date:03/13/2017 狀態:Approved(正式發行)



# **Technical Data Sheet Side View Red SMD LEDs**

### **57-21/R6C-AP1Q2B/BF**

### Absolute Maximum Ratings (Ta=25°C)

Parameter	Symbol	Rating	Unit
Reverse Voltage	VR	5	V
Forward Current	IF	25	mA
Peak Forward Current (Duty 1/10 @1KHz)	IFP	60	mA
Power Dissipation	Pd	60	mW
Electrostatic Discharge(HBM)	ESD	2000	V
Operating Temperature	Topr	-40 ~ +85	$^{\circ}$ C
Storage Temperature	Tstg	-40 ~+100	$^{\circ}$ C
Soldering Temperature	Tsol	Reflow Soldering : 260 °C Hand Soldering : 350 °C	

### Electro-Optical Characteristics (Ta=25°C)

_	` _					
Parameter	Symbol	Min.	Тур.	Max.	Unit	Condition
Luminous Intensity	Iv	45		112	mcd	I <sub>F</sub> =10mA
Viewing Angle	$2\theta_{1/2}$		120		deg	I <sub>F</sub> =10mA
Peak Wavelength	λр		632		nm	I <sub>F</sub> =10mA
Dominant Wavelength	λd	617.5		633.5	nm	I <sub>F</sub> =10mA
Spectrum Radiation Bandwidth	Δλ		20		nm	I <sub>F</sub> =10mA
Forward Voltage	$V_{\mathrm{F}}$	1.75		2.35	V	I <sub>F</sub> =10mA
Reverse Current	$I_R$			10	μΑ	V <sub>R</sub> =5V

#### **Notes:**

- 1. Tolerance of Luminous Intensity ±11%
- 2. Tolerance of Dominant Wavelength ±1nm
- 3. Tolerance of Forward Voltage  $\pm 0.1$ V

Everlight Electronics Co., Ltd. http://www.everlight.com Rev. 5 Page:3 of 11

Device No.: DSE-0000692 Prepared date:21-Feb.-2017 Prepared by: Ryan Chen

Ver.:5 Release Date:03/13/2017 狀態:Approved(正式發行)



# **Technical Data Sheet Side View Red SMD LEDs**

### 57-21/R6C-AP1Q2B/BF

**Bin Range of Dominant Wavelength** 

Group	Bin Code	Min.	Max.	Unit	Condition	
A	E4	617.5	621.5			
	E5	621.5	625.5		I <sub>F</sub> =10mA	
	E6	625.5	629.5	nm		
	E7	629.5	633.5		1	

**Bin Range of Luminous Intensity** 

Bin	Min	Max	Unit	Condition	
P1	45	57			
P2	57	72		I <sub>F</sub> =10mA	
Q1	72	90	mcd		
Q2	90	112			

**Bin Range of Forward Voltage** 

Group	Bin	Min	Max	Unit	Condition	
В	0	1.75	1.95			
	1	1.95	2.15	V	I <sub>F</sub> =10mA	
	2	2.15	2.35			

#### **Notes:**

1. Tolerance of Dominant Wavelength ±1nm

2. Tolerance of Luminous Intensity  $\pm 11\%$ 

3. Tolerance of Forward Voltage ±0.1V

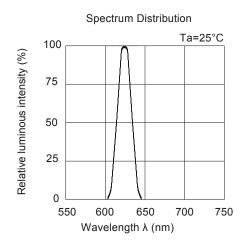
Everlight Electronics Co., Ltd. http://www.everlight.com Rev. 5 Page:4 of 11

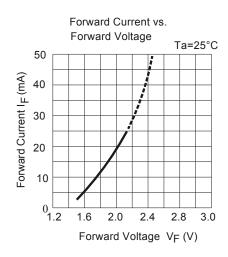


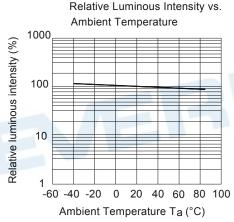
# **Technical Data Sheet Side View Red SMD LEDs**

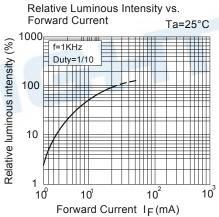
### 57-21/R6C-AP1Q2B/BF

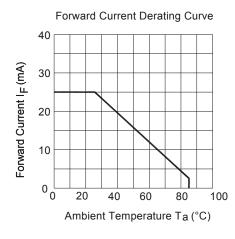
### **Typical Electro-Optical Characteristics Curves**

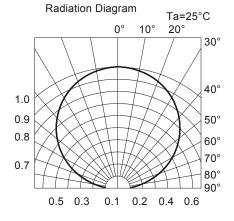












Everlight Electronics Co., Ltd.

http://www.everlight.com

Rev. 5

Page:5

Device No.: DSE-0000692 Prepared date:21-Feb.-2017 Prepared by: Ryan Chen



## **Technical Data Sheet Side View Red SMD LEDs**

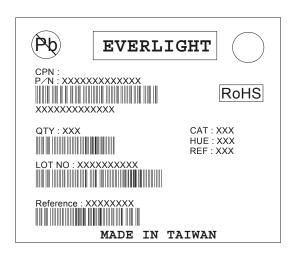
### 57-21/R6C-AP1Q2B/BF

#### **Label Explanation**

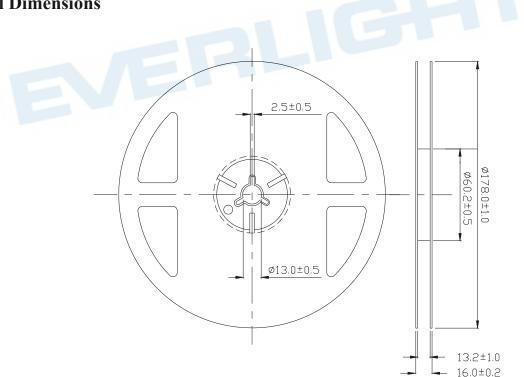
**CAT: Luminous Intensity Rank** 

**HUE: Dom. Wavelength Rank** 

**REF: Forward Voltage Rank** 



### **Reel Dimensions**



**Note:** The tolerances unless mentioned is  $\pm 0.1$ mm, Unit = mm

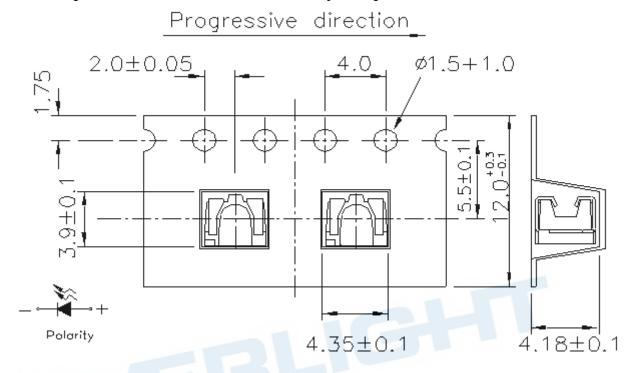
Everlight Electronics Co., Ltd. http://www.everlight.com Rev. 5 Page:6 of 11



## **Technical Data Sheet Side View Red SMD LEDs**

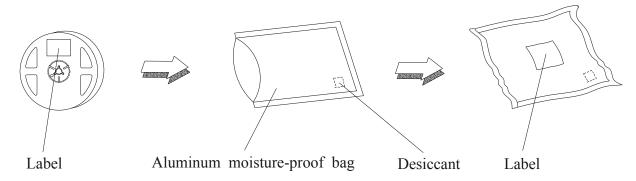
### 57-21/R6C-AP1Q2B/BF

Carrier Tape Dimensions: Loaded Quantity 500 pcs Per Reel.



**Note:** The tolerances unless mentioned is  $\pm 0.1$ mm, Unit = mm

### **Moisture Resistant Packaging**



Everlight Electronics Co., Ltd.

Device No.: DSE-0000692

http://www.everlight.com

Rev. 5

Page:7 of 11

Prepared date:21-Feb.-2017

Prepared by: Ryan Chen



# **Technical Data Sheet Side View Red SMD LEDs**

### 57-21/R6C-AP1Q2B/BF

### **Reliability Test Items and Conditions**

The reliability of products shall be satisfied with items listed below.

Confidence level: 90%

LTPD: 10%

No.	Items	Test Condition	Test Hours/Cycles	Sample Size	Ac/Re
1	Reflow Soldering	Temp. : 260°C±5°C Min. 5sec.	6 min	22 PCS.	0/1
2	Temperature Cycle	$H: +100^{\circ}\mathbb{C}$ 15min $\int$ 5 min $L: -40^{\circ}\mathbb{C}$ 15min	300 Cycles	22 PCS.	0/1
3	Thermal Shock	H:+100°C 5min ∫ 10 sec L:-10°C 5min	300 Cycles	22 PCS.	0/1
4	High Temperature Storage	Temp. : 100°C	1000 Hrs.	22 PCS.	0/1
5	Low Temperature Storage	Temp. : -40°€	1000 Hrs.	22 PCS.	0/1
6	DC Operating Life	$I_F = 20 \text{ mA}$	1000 Hrs.	22 PCS.	0/1
7	High Temperature / High Humidity	85°C / 85%RH	1000 Hrs.	22 PCS.	0/1

Everlight Electronics Co., Ltd. http://www.everlight.com Rev. 5 Page:8 of 11



## **Technical Data Sheet** Side View Red SMD LEDs

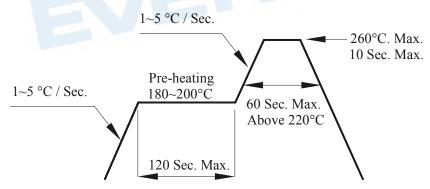
### 57-21/R6C-AP1Q2B/BF

#### **Precautions For Use**

1. Over-current-proof

Customer must apply resistors for protection, otherwise slight voltage shift will cause big current change (Burn out will happen).

- 2. Storage
- 2.1 Do not open moisture proof bag before the products are ready to use.
- 2.2 Before opening the package: The LEDs should be kept at 30°C or less and 90%RH or less.
- 2.3 After opening the package: The LED's floor life is 48 hours under 30°C or less and 60% RH or less. If unused LEDs remain, it should be stored in moisture proof packages.
- 2.4 If the moisture absorbent material (silica gel) has faded away or the LEDs have exceeded the storage time, baking treatment should be performed using the following conditions. Baking treatment :  $60\pm5^{\circ}$ C for 24 hours.
- 3. Soldering Condition
  - 3.1 Pb-free solder temperature profile



- 3.2 Reflow soldering should not be done more than two times.
- 3.3 When soldering, do not put stress on the LEDs during heating.
- 3.4 After soldering, do not warp the circuit board.

Everlight Electronics Co., Ltd. http://www.everlight.com Rev. 5 Page:9 of 11



## **Technical Data Sheet Side View Red SMD LEDs**

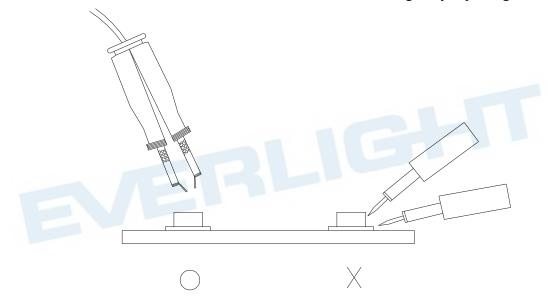
### 57-21/R6C-AP1Q2B/BF

#### 4. Soldering Iron

Each terminal is to go to the tip of soldering iron temperature less than 350°C for 3 seconds within once in less than the soldering iron capacity 25W. Leave two seconds and more intervals, and do soldering of each terminal. Be careful because the damage of the product is often started at the time of the hand solder.

#### 5. Repairing

Repair should not be done after the LEDs have been soldered. When repairing is unavoidable, a double-head soldering iron should be used (as below figure). It should be confirmed beforehand whether the characteristics of the LEDs will or will not be damaged by repairing.



Everlight Electronics Co., Ltd. http://www.everlight.com Rev. 5 Page:10 of 11 Device No.: DSE-0000692 Prepared date:21-Feb.-2017 Prepared by: Ryan Chen

### EVERLIGHT ELECTRONICS CO.,LTD.



## **Technical Data Sheet** Side View Red SMD LEDs

### 57-21/R6C-AP1Q2B/BF

#### **DISCLAIMER**

- 1. EVERLIGHT reserves the right(s) on the adjustment of product material mix for the specification.
- 2. The product meets EVERLIGHT published specification for a period of twelve (12) months from date of shipment.
- 3. The graphs shown in this datasheet are representing typical data only and do not show guaranteed values.
- 4. When using this product, please observe the absolute maximum ratings and the instructions for using outlined in these specification sheets. EVERLIGHT assumes no responsibility for any damage resulting from the use of the product which does not comply with the absolute maximum ratings and the instructions included in these specification sheets.
- 5. These specification sheets include materials protected under copyright of EVERLIGHT. Reproduction in any form is prohibited without obtaining EVERLIGHT's prior consent.
- This product is not intended to be used for military, aircraft, automotive, medical, life sustaining or life saving applications or any other application which can result in human injury or death. Please contact authorized Everlight sales agent for special application request.

EVERLIGHT ELECTRONICS CO., LTD.

Office: No 25, Lane 76, Sec 3, Chung Yang Rd,

Tucheng, Taipei 236, Taiwan, R.O.C

Tel: 886-2-2267-2000, 2267-9936

Fax: 886-2267-6244, 2267-6189, 2267-6306

http://www.everlight.com

Everlight Electronics Co., Ltd. http://www.everlight.com Rev. 5 Page:11 of 11